

2024/25

Where your Council Tax goes

In 2024/25 people who live in Ipswich will pay 88.94 million in Council Tax. This money goes to the following:

- Suffolk County Council gets £61.99 million (69.7% of the total).
- Suffolk Police & Crime Commissioner gets £10.87 million (12.2% of the total).
- Ipswich Borough Council gets £16.08 million (18.1% of the total).

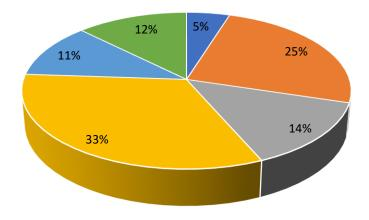
These authorities also get money from the Government, from fees and charges and from Business Rates to pay for the services they provide. Business Rates are collected locally, with an element being retained by the authorities and the balance paid over to the Government.

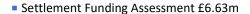
The Borough Council collects the money on behalf of all the authorities.

What you pay for services

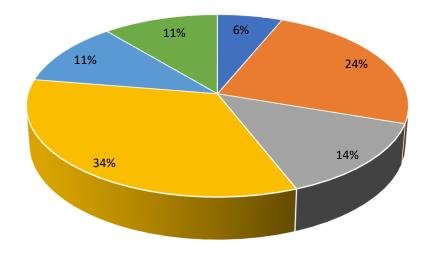
	Suffolk County Council	Police and Crime Commissioner	Ipswich Borough Council	Total	
Band	This year	This year	This year	This year	Each week
A	1.047.36	183.72	271.62	1,502.70	28.82
В	1,221.92	214.34	316.89	1,753.15	33.62
С	1,396.48	244.96	362.16	2,003.60	38.43
D	1,571.04	275.58	407.43	2,254.05	43.23
E	1,920.16	336.82	497.97	2,754.95	52.83
F	2,269.28	398.06	588.51	3,255.85	62.44
G	2,618.40	459.30	679.05	3,756.75	72.05
Н	3,142.08	551.16	814.86	4,508.10	86.46

Where the money comes from





- Other Government Grants £33.96m
- Fees & Charges (incl Sales) £18.74m
- Rents £44.55m
- Council Tax Demand £15.49m
- Other Income (incl Interest, Use of Balances etc) £17.17m



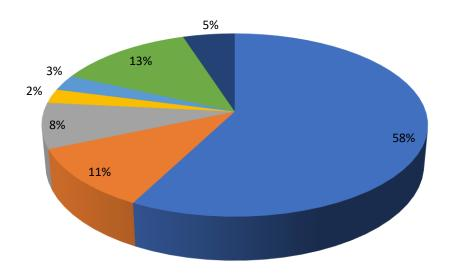
- Settlement Funding Assessment £8.84m
- Other Government Grants £33.98m
- Fees & Charges (incl Sales) £19.62m
- Rents £47.55m
- Council Tax Demand £16.08m
- Other Income (incl Interest, Use of Balances etc) £15.73m

Total Receipts 2023/24 £136.54m

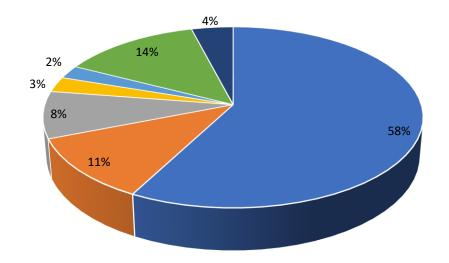
Total Receipts 2024/25 £141.80m

Where we spend the money

Note 1: The spend relating to Council Housing is included within this figure. The cost of this element of the service is paid for entirely by the rents paid by tenants. The Council tax payer does not pay for this.



- Housing Services £78.73m (note1)
- Cultural Related Services £14.83m
- Environmental Services £11.02m
- Planning & Development £3.42m
- Highways, Roads & Transport £3.78m
- Central Services to Public etc £17.94m
- Other Costs £6.82m



- Housing Services £81.89m (note1)
- Cultural Related Services £16.0m
- Environmental Services £11.91m
- Planning & Development £3.87m
- Highways, Roads & Transport £3.36m
- Central Services to Public etc £19.04m
- Other Costs £5.73m

Total Spend 2023/24 £136.54m

Total Spend 2024/25 £141.80m

Why our part of the tax has changed

2023/2024 Council Tax Requirement	£ (million) 15.49
Change in cost of services Changes in Treasury Management costs and interest Changes in how we use our reserves and balances Gov't Grant Funding Business Rates income Collection Fund Surplus New Homes Bonus income	1.96 -1.37 2.50 -0.51 -2.06 0.00 0.07
2024/2025 Council Tax Requirement	16.08